

# STEAM, STERILE AIR AND LIQUID FILTRATION

**Process Filtration** 



# **SOLUTIONS FOR** STERILE REQUIREMENTS

### **EXTENSIVE PRODUCT PORTFOLIO**

Donaldson is a leading global manufacturer of filtration systems. Founded in 1915, Donaldson has a broad range of industrial air, sterile air, culinary steam, drying, tank venting, and process liquid filtration products and services.

### ADVANCED TECHNOLOGY

Donaldson's advanced filtration technology protects your capital investment and reduces long-term cost of ownership by optimizing filter performance and energy efficiency. Extensive research and development capabilities coupled with advanced design and testing capabilities — help us deliver customized solutions to meet special requirements.



### UNRIVALED SUPPORT AND EXPERTISE

Global manufacturing and distribution with local support, with strong post-sales technical assistance, combined with housings, elements and parts in-stock and ready to ship within 24 hours, provide unequaled support.

### **Product Portfolio**

AIR AND GAS FILTERS	STEAM FILTERS	LIQUID FILTERS
Housings	Housings	Housings
Membrane filters	Sintered steel filters	Membrane filters
Depth filters	Pleated steel filters	Depth filters

### Reliable Product Quality

All filter elements are produced, packaged and shipped under strict controls in an exact manner and meet the quality and performance data that are stored in the product specification.

For indirect and direct food contact according to FDA CFR - Code of Federal Regulations, Title 21	FDA
For indirect and direct food contact in accordance with Regulation (EC) No 1935/2004	Я"
3-A Sanitary Standards for the United States	<b>3</b>
Manufactured according to the specifications of the Pressure Equipment Directive 97/23/EC	C€

### Typical Application Areas





**Breweries** 



Pharmaceutical



Water & Soft Drinks





# **ECONOMICAL SOLUTIONS**



### AIR, GAS, AND STEAM FILTER HOUSINGS

High-quality Stainless Steel Housings in Industrial Quality

P-EG filter housings have been developed for the purification of compressed air, gases, and steam. Housings are available in a variety of connection types, including NPT, ANSI, butt-weld, and BSP.

#### **FNPT Housings – 304 SS**



Model	Gas	Steam	ı	Connection	onnections D		ns (inches)	Design Pres-	Surfac	e Finish	Weight w/o	Elem (UF Conr	
Number	(scfm)	(lbs/hr)	FNPT	Туре	Vent/Drain	Height	Width (±.125)	sure and Temperature	Inner	Outer	Element (lbs)	Size	Qty
P-EG 0006	36	100	1/4"			8.2	4.10				4	03/10	1
P-EG 0009	54	150	3/8"			9.5	4.25				4	04/10	1
P-EG 0012	72	175	1/2"			9.5	4.25				4	04/20	1
P-EG 0018	108	225	3/4"			10.5	4.90				4	05/20	1
P-EG 0027	162	300	1"		Vent	11.5	4.90		Pickled	Pickled,	6	05/25	1
P-EG 0036	216	430	1-1/4"		1/4" BSP	13.5	5.50	232 psig @ 392°F			7	07/25	1
P-EG 0048	288	610	1-1/2"	NPT	,	15.0	6.70	@ 39Z F	and	passivated	9	07/30	1
P-EG 0072	480	800	2"	thread	Drain	18.0	6.70		passivated to Ra 63	and polished to Ra 63	11	10/30	1
P-EG 0108	720	1,075	2"		1/4" NPT	23.0	6.70		10 114 05	10 110 05	12	15/30	1
P-EG 0144	960	1,650	2-1/2"			29.0	8.50				20	20/30	1
P-EG 0192	1,152	2,050	3"			39.0	8.50				24	30/30	1
P-EG 0288	1,960	2,530	3"			40.0	9.50	174 psig @ 392°F			36	30/50	1

#### **ANSI Flange Housings – 304 SS**

Model Num-	Gas	Steam	(	Connection	s	Dimension	ns (inches)	Design Pres-	Surfac	e Finish	Weight w/o	Elem (UF Conn	
ber	Capacity (scfm)	(lbs/hr)	ANSI	Туре	Vent/Drain	Height	Width (±.125)	sure and Temperature	Inner	Outer	Element (lbs)	Size	Oty
P-EG 0027	162	300	1"			11.2	9.72				11	05/25	1
P-EG 0036	216	430	1-1/4"			13.2	10.00				15	07/25	1
P-EG 0048	288	610	1-1/2"		Vent	14.9	11.60				17	07/30	1
P-EG 0072	480	800	2"	ANSI	1/4" BSP	17.8	11.70	232 psig @ 302°F	Pickled	Pickled,	22	10/30	1
P-EG 0108	720	1,075	2"	flange	,	22.8	11.70	@ 302 F	and	passivated	23	15/30	1
P-EG 0144	960	1,650	2-1/2"	optional	Drain	28.8	13.40		passivated to Ra 63	and polished to Ra 63	37	20/30	1
P-EG 0192	1,152	2,050	3"		1/4" BSP	38.9	13.40		to 11a 05	10 114 05	44	30/30	1
P-EG 0288	1,960	2,530	3"			40.0	15.00	174 psig @ 302°F			52	30/50	1
P-EG 0432	2,880	4,500	4"			36.7	16.14				140	20/30	3
P-EG 0576	3,840	5,850	4"		Vent	47.0	16.14				183	30/30	3
P-EG 0768	4,992	9,200	6"	ANSI	1/2" NPT	51.3	18.90	150 psig	Bead	Bead	225	30/30	4
P-EG 1152	7,680	12,000	6"	flange	Drain	54.8	21.26	@ 450°F	blast	blast	338	30/30	6
P-EG 1536	9,984	14,900	8"	1/2" NPT		58.8	26.00				628	30/30	8
P-EG 1920	12,672	17,100	8"		1,2 141 1	58.8	26.00				628	30/30	10

### Capacity Correction Factors for Gas Applications<sup>1</sup>

Operating Pressure (psig)	15	30	45	60	75	90	100	115	130	150	160	175	190	200	220	230
Correction Factor	0.25	0.36	0.52	0.60	0.75	0.90	1.00	1.10	1.20	1.40	1.50	1.60	1.75	1.90	2.00	2.10

#### Capacity Correction for Steam Applications<sup>1</sup>

Operating Pressure (psig)	15	35	50	82	115	125	150	175
Saturated Steam Temperature (°F)	250	281	297	324	347	353	366	377
Correction Factor	0.46	0.77	1.0	1.5	2.0	2.15	2.53	2.92

Filter Housings	304 SS (316L SS on request)
Seaing Nut	304 SS
Plug	304 SS/PTFE gasket
Housing Gasket	EPDM (other gaskets available upon request)

Published capacity based on 100 psig inlet pressure for compressed gas and 50 psig for steam. To determine capacity at other operating pressures, multiply published value by correction factor. Capacities are general recommendations and may vary based on element selections, operating conditions, and allowable pressure losses.

<sup>2 0432-1920</sup> are ASME stamped.

# HIGH QUALITY **SANITARY SOLUTIONS**



### AIR, GAS, AND STEAM FILTER HOUSINGS

### Sanitary Stainless Steel Housings in Industrial Quality

PG-EG stainless steel housings are used for the purification of compressed air, other technical gases, and steam. Combined with different filter elements, they provide an optimized solution for nearly any application. The standard model series PG-EG (single and multiple) consists of six different housing sizes for operating flow rates of 36 to 12,672 scfm at 100 psi inlet pressure.

### Tri-Clamp®1 Housings – 316L SS



Model	Gas	Steam		Connec	tions	3-A	Dimension	s (inches)	Design Pressure	Surface Finish	Weight w/o	Elem (UF Conr						
Number	(scfm)	Capacity (lbs/hr)	Tri-Clamp®	Type	Vent/Drain	Sanitary Certified	Height	Width (±.125)	and Temperature	Inner and Outer	Element (lbs)	Size	Qty					
PG-EG 0006	36	100	1/2"		Vent 1/8" BSP (Pharma Plug)		11.40	4.72			3.3	03/10	1					
PG-EG 0018	108	160	1/2"		Drain 1/8" BSP (Pharma Valve)		13.50	4.72		Electro- polished to Ra 32	3.8	05/20	1					
PG-EG 0032	216	400	1"	Tri-Clamp®		3-A	16.20	6.40	232 psig		5.0	05/30	1					
PG-EG 0072	270	500	1-1/2"	iii olullip	Vent 1/4" BSP	Stamped	21.20	6.40	@ 392°F		6.4	10/30	1					
PG-EG 0072	432	800	2"		(Pharma Plug) Drain 1/4" BSP		21.20	6.50			6.5	10/30	1					
PG-EG 0144	864	1,800	2-1/2"		(Pharma Valve)		32.40	8.14			10.0	20/30	1					
PG-EG 0192	1,296	2,500	3"							(i iidiiiid vaivo)		41.00	8.14			12.5	30/30	1

#### **ANSI Flange Housings – 316L SS**

Model	Gas	Steam		Connect	Connections		Dimensions	s (inches)	Design Pressure	Surface Finish	Weight (w/o	Elem (UF Conr	
Number	(scfm)	(lbs/hr)	ANSI	Туре	Vent/Drain	Sanitary Certified	Height	Width (±.125)	and Temperature	Inner and Outer	Element (lbs)	Size	Qty
PG-EG 0432	2,880	4,500	4"				38.0	16.14			140	20/30	3
PG-EG 0576	3,840	5,850	4"		1/2" Tri-Clamp®		48.8	16.14			183	30/30	3
PG-EG 0768	4,992	9,200	6"	ANSI	vent and drain	N.	51.5	18.90	150 psig	Nitric	225	30/30	4
PG-EG 1152	7,680	12,000	6"	flange	ports equipped	No	55.7	21.26	@ 450°F	passivated to Ra 32	338	30/30	6
PG-EG 1536	9,984	14,900	8″		with caps		59.5	26.00			628	30/30	8
PG-EG 1920	12,672	17,100	8"				59.7	26.00			628	30/30	10

#### Capacity Correction Factors for Gas Applications<sup>2</sup>

Operating Pressure (psig)	15	30	45	60	75	90	100	115	130	150	160	175	190	200	220	230
Correction Factor	0.25	0.36	0.52	0.60	0.75	0.90	1.00	1.10	1.20	1.40	1.50	1.60	1.75	1.90	2.00	2.10

### Capacity Correction Factors for Steam Applications<sup>2</sup>

Operating Pressure (psig)	15	35	50	82	115	125	150	175
Saturated Steam Temperature (°F)	250	281	297	324	347	353	366	377
Correction Factor	0.46	0.77	1.0	1.5	2.0	2.15	3.53	2.92

Filter Housing	316L SS
Clamp	304 SS
Pharma Plug (if applicable	316 SS
Pharma Valve (if applicable)	316 SS
Housing Gasket	EPDM

- Tri-Clamp is a registered trademark of Ladish Company.
- Published capacity based on 100 psig inlet pressure for compressed gas and 50 psig for steam. To determine capacity at other operating pressures, multiply published value by correction factor. Capacities are general recommendations and may vary based on element selections, operating conditions, and allowable pressure losses.

# INNOVATIVE, STERILE TANK **VENTILATION**



### AIR AND GAS FILTER HOUSINGS

### Filter Housings for the Venting of Storage Tanks and **Bulk Tanks**

P-BE vent filter housings are developed for sterile ventilation of stationary and mobile storage tanks used in food, beverage, pharmaceutical, chemical and other industries. The user-friendly two-piece housing has a splash protection to help prevent liquids coming into contact with the filter medium.

### Tri-Clamp® Housings - 316L SS



A	2

Model Number	Capacity Capacit (scfm) (gpm)	Capacity	Connection	Dimensions (inches)		Maximum Operating	Surface Finish Inner	Weight	Element (UF Connection)			
		(gpm)	n) Tri-Clamp®	Height	Width	Temperature	and Outer	(lbs)	Size	Ωty		
P-BE 00	006	10	75	1 1/2"	4.7	3.3 x 0.08	390°F			2.2	03/10	1
P-BE 00	)27	16	120	1 1/2"	7.1	4.1 x 0.08		Polished to Ra 63	3.3	05/25	1	
P-BE 00	032	24	180	2"	7.1	4.5 x 0.08			4.4	05/30	1	
P-BE 00	)72	49	365	2"	12.2	5.1 x 0.08			4.9	10/30	1	
P-BE 0	144	102	765	3"	22.8	5.1 x 0.08			9.5	20/30	1	
P-BE 0	192	152	1,140	3"	32.7	5.1 x 0.08			13.4	30/30	1	

#### **ANSI Flange Housings – 304 SS**

Model	Capacity Capacity Connection Dimensions (inches) Maximum		Surface	Weight	Element (UF Connection)					
Number	(scfm)	(gpm)	ANSI	Height	Width	Operating Temperature	Finish Inner and Outer	(lbs)	Size	Oty
P-BE 0006	10	75	1 1/2"	4.7	3.3 x 0.08			5.5	03/10	1
P-BE 0027	16	120	1 1/2"	7.1	4.1 x 0.08			6.6	05/25	1
P-BE 0032	24	180	2"	7.1	4.5 x 0.08			7.7	05/30	1
P-BE 0072	49	365	2"	12.2	5.1 x 0.08		Polished to Ra 63	8.8	10/30	1
P-BE 0144	102	765	3"	22.8	5.1 x 0.08			20.9	20/30	1
P-BE 0192	152	1,140	3"	32.7	5.1 x 0.08	00005		22.0	30/30	1
P-BE 0432	247	1,850	4"	29	8.7	390°F		32.6	20/30	3
P-BE 0576	371	2,780	4"	39	8.7			44.5	30/30	3
P-BE 0768	494	3,700	6"	39	10.8			48.5	30/30	4
P-BE 1152	742	5,565	6"	39	12.8			79.0	30/30	6
P-BE 1536	989	7,420	6"	39	15.5			88.0	30/30	8
P-BE 1920	1,183	8,870	8"	39	15.5			111.0	30/30	10

Files Handians	Models 0006-0192: 316L SS standard (304 SS optional)
Filter Housings	Models 0432-1920: 304 SS standard (316L SS optional)
Attachment Parts	304 SS

# STERILE FILTRATION OF **AIR AND GASES**



### AIR AND GAS FILTER ELEMENTS

### Sterile Filter P-SRF X

Donaldson P-SRF X is a sterile grade, pleated high performance PTFE filter element with a stainless steel support structure. The PTFE filter media is inherently hydrophobic with a high porous membrane structure that provides excellent de-wetting and filtration capabilities. The sturdy stainless-steel construction permits more than 250 possible sterilization cycles at specified conditions and can withstand high temperatures and

high differential pressures in both flow directions. It can withstand over 250 steam sterilization cycles and normal working temperatures up to 392°F.

### **Outstanding Features**

- Excellent dewetting characteristic
- Suitable for sterilization with hydrogen peroxide (VPHP)
- Low differential pressure at high flow rates
- LRV of MS2 Coliphage
- Can be sterilized in reverse direction
- For food contact use according to CFR Title 21 & 1935/2004/EC

Filter Media	PTFE
Retention Rate (μm)	$>\!99.99999999$ at 0.2 $\mu m$ $>\!99.99999999$ at 0.02 $\mu m$ $>\!99.9999999$ at 0.003 $\mu m$
End Caps	304 SS
Element O-Ring	Silicone (Alternate materials available upon request.)
Element Size	03/10, 04/10, 04/20, 05/20, 05/25, 07/25, 05/30, 07/30, 10/30, 15/30, 20/30, 30/30
Connections	UF, Code 7
Recommended Housings	PG-EG, P-EG, P-BE, PG-IL
Conformity	FDA 🥂
Temperature Range	-4°F to 392°F
Maximum Differential Pressure	73 psid (-4°F to 392°F), regardless of the system pressure or flow direction
Application Examples	Sterile filtration of compressed air and gases











Medical

Food

Brewery

Pharmaceutical

Chemical

# STERILE FILTRATION OF AIR AND GASES



### AIR AND GAS FILTER ELEMENTS

### Sterile Filter P-SRF V

Donaldson P-SRFV is the next generation of sterile air filtration. The pleated depth media matrix is specifically designed to offer a lower pressure drop and improved retention capability, which minimize machine downtime and cost of ownership. The revolutionary media configuration offers improved hydrophobic capabilities for an especially fast dewetting time. The sturdy stainlesssteel construction permits more than 150 sterilization

cycles at specified conditions and withstands high differential pressures in both flow directions.

### **Outstanding Features**

- Excellent dewetting characteristic
- Suitable for sterilization with hydrogen peroxide (VPHP)
- Low differential pressure at high flow rates
- LRV of MS2 Coliphage
- Can be sterilized in reverse direction
- For food contact use according to CFR Title 21 & 1935/2004/EC

Filter Media	Borosilicate with PTFE impregnation
Retention Rate (µm)	>99.9999995% at 0.2 µm >99.9999995% at 0.02 µm >99.99999991% at 0.003 µm
End Caps	304 SS
Element O-Ring	Silicone (Alternate materials available upon request.)
Element Size	03/10, 04/10, 04/20, 05/20, 05/25, 07/25, 05/30, 07/30, 10/30, 15/30, 20/30, 30/30, 30/50
Connections	UF, Code 7
Recommended Housings	PG-EG, P-EG, P-BE, PG-IL
Conformity	FDA 🥂
Temperature Range	-4°F to 392°F
Maximum Differential Pressure	73 psid (-4°F to 392°F), regardless of the system pressure or flow direction
Application Examples	Sterile filtration of compressed air and gases; tank ventilation



Medical









Food Brewery Pharmaceutical

Chemical

# STERILE FILTRATION OF **AIR AND GASES**



### AIR AND GAS FILTER ELEMENTS

#### Sterile Filter P-SRF

The P-SRF filter element is used for a safe sterile filtration of compressed air and other process gases. All elements fulfill the high requirements in the food and beverage, as well as the pharmaceutical industries, and work reliably under extreme operating conditions. The P-SRF filter element is a sterile depth filter with stainless steel end caps, inner support core and outer support liner. Due to its borosilicate medium, this filter has a high

temperature resistance and long service life.

### **Outstanding Features**

- Excellent dewetting characteristic
- Suitable for sterilization with hydrogen peroxide (VPHP)
- Low differential pressure at high flow rates
- LRV of MS2 Coliphage
- Can be sterilized in reverse direction
- For food contact use according to CFR Title 21 & 1935/2004/EC

Filter Media	Borosilicate with PTFE support layers
Retention Rate (µm)	>99.99998% at 0.2 µm
End Caps	304 SS
Element O-Ring	Silicone (Alternate materials available upon request.)
Element Size	03/10, 04/10, 04/20, 05/20, 05/25, 05/30, 07/25, 07/30, 10/30, 15/30, 20/30, 30/30, 30/50
Connections	UF, Code 7
Recommended Housings	PG-EG, P-EG, PG-IL
Conformity	FDA 🥂
Temperature Range	-4°F to 392°F (≥302°F only for dry compressed air)
Maximum Differential Pressure	75 psid (-4°F to 302°F), regardless of the system pressure or flow direction
Application Examples	Sterile filtration of compressed air and gases











Food Dairies

Brewery

Pharmaceutical

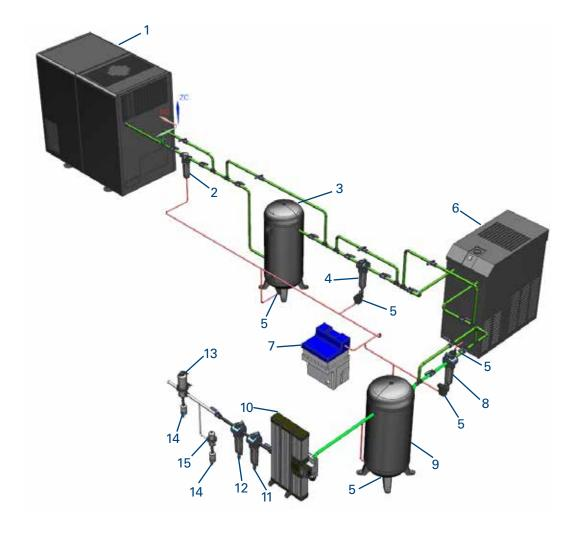
Chemical

# WHEN IT HAS TO BE **PURE AND STERILE**

### **AIR AND GAS FILTER ELMENTS**

	P-GSL N	P-SRF X	P-SRF V	P-SRF	PF-PT N
					NEW!
Filter Media	304 SS	PTFE	Borosilicate	Borosilicate/PTFE	PTFE
Retention rates [μm]	1, 5, 25, 50, 100, 250 absolute	>99.9999998% at 0.2 $\mu m$ >99.999999% at 0.02 $\mu m$ >99.999998% at 0.003 $\mu m$	>99.99999995% at 0.2 µm >99.99999995% at 0.02 µm >99.999999991% at 0.003 µm	0.01 absolute	0.2; sterile LRV >/= 7 cm <sup>2</sup>
End Caps	304 SS	304 SS	304 SS	304 SS	Polypropylene
Element O-Ring	EPDM for use up to 356°F (Alternate materials available upon request.)	Silicone (Alternate materials available upon request.)	Silicone (Alternate materials available upon request.)	Silicone (Alternate materials available upon request.)	EPDM
Element Sizes	03/10, 04/10, 04/20, 05/20, 07/20, 05/30, 07/30, 10/30, 15/30, 30/30, 30/50	03/10, 04/10, 04/20, 05/20, 5/25, 07/25, 05/30, 07/30, 10/30, 15/30, 30/30	03/10, 04/10, 04/20, 05/20, 5/25, 07/25, 05/30, 07/30, 10/30, 15/30, 30/30, 30/50	03/10, 04/10, 04/20, 05/20, 5/25, 07/25, 05/30, 07/30, 10/30, 15/30, 30/30, 30/50	10/30, 20/30, 30/30
Connections	UF, Code 7	UF, Code 7	UF, Code 7	UF, Code 7	UF, Code 7
Recommended Housings	PG-EG, P-EG, PG-IL	PG-EG, P-EG, P-BE, PG-IL	PG-EG, P-EG, P-BE, PG-IL	PF-EG, P-EG, PG-IL	PG-EG, P-EG, P-BE, PG-IL
Conformity	FDA 🏋	FDA 🏋	FDA 🏋	FDA 🏋	FDA 🏋
Temperature Range	-68°F to 410°F > 300°F special O-Rings are required	-4°F to 392°F	-4°F to 392°F	-4°F to 392°F (≥302°F only for dry compressed air)	Up to198°F
Maximum Differential Pressure	145 psid, independent of the system pressure or temperature	73 psid (-4°F to 392°F), regardless of the system pressure or flow direction	73 psid (-4°F to 392°F), regardless of the system pressure or flow direction	75 psid (-4°F to 302°F), regardless of the system pressure or flow direction	100°F @ 80 psi, 150°F @ 60 psi, 180°F @ 30 psi
Application Examples	Sterile filtration of culinary steam	Sterile filtration of compressed air and gases	Sterile filtration of compressed air and gases, tank ventilation	Sterile filtration of compressed air and gases, tank ventilation	Sterile filtration of compressed air and gases
Industries	Food	Food	Food	Food	Food
	Paintings/Coatings	Breweries	Breweries	Dairies	Water & Soft Drinks
	Environment	Packaging & Bottling	Packaging & Bottling	Breweries	Dairies
	Pharmaceutical	Chemical	Chemical	Packaging & Bottling	Pharmaceutical
	Chemical	Medical	Medical	Chemical	Chemical

# **RECOMMENDED STERILE AIR SYSTEM**



No.	Description
1	Air Compressor with Aftercooler
2	DF-C Cyclone Separator
3	Wet Storage Tank
4	DF Filter with V-Grade Coalescing Filter
5	UFM-D Zero-Loss Condensate Drain
6	Refrigerated Dryer
7	DS Oil/Water Separator
8	DF Filter with M-Grade Coalescing Filter
9	Dry Storage Tank
10	Ultrapac 2000 Dryer
11	DF Filter with S-Grade Particulate Filter
12	DF Filter with A-Grade Carbon Adsorption Filter
13	PG-EG Sanitary Housing with P-SRF V Sterile Filter
14	Condensate Trap/Drain
15	P-EG Housing with P-GS 5 µm Steam Filter

# STEAM FILTRATION WITH HIGH FLOW RATES



### STEAM FILTER ELEMENTS

### Steam Filter P-GSL N

The P-GSL N filter element removes contaminants such as particles, abrasion of valve, seats and seals, as well as rust. An improved steam quality ensures longer service life of the filters to be sterilized and increases the efficiency of the entire process. In addition, the P-GSL N filter element is particularly efficient since the filter medium can

be regenerated by ultrasonic bath or by back washing. This is especially important where there is a particularly high particle load. The pleated stainless steel filter media provides high particle or dirt-holding capacity and a high flow rate at low differential pressures.

### **Outstanding Features**

- High dirt-holding capacity at a low differential pressure and a high flow rate
- Can be regenerated by back washing and ultrasonication
- Retention rate > 99.996 at 0.01 µm
- Suitable for temperatures from -68°F up to 410°F
- Also available as 5 µm grade for culinary steam
- Suitable for food contact use according to CFR Title 21 & 1935/2004/EC

Filter Media	304 SS
Retention Rate (µm)	1, 5, 25, 50, 100, 250 absolute
End Caps	304 SS
Element O-Ring	EPDM (Alternate materials available upon request.)
Element Size	03/10, 04/10, 04/20, 05/20, 07/20, 05/30, 07/30, 10/30, 15/30, 20/30, 30/30
Connections	UF, Code 7
Recommended Housings	P-EG, PG-EG
Conformity	FDA 🥂
Temperature Range	-68°F to 410°F > 300°F special O-Rings are required
Maximum Differential Pressure	145 psid, independent of the system pressure or temperature
Application Examples	Filter for liquids, gases and steam



Food











**Dairies** Paints and Coatings

Pharmaceutical

**Industrial Machinery** 

Brewery

### **HIGH PROCESS SAFETY**

### STEAM FILTER ELEMENTS



### General Guidelines for the Design of Steam Filtration Installations

The type of the steam filter and the retention rate to be selected depends on the quality of the steam which is required for the specific application. To prevent rapid clogging of the steam filter, it is important to consider the particle load in the pipes. This may require the use of pre- and fine filters.

In addition, the flow rate of the steam in an installation should not exceed 25 m/s. In special circumstances, velocities up to 40 m/s are okay, but the resulting turbulent currents and higher differential pressures must be taken into account.

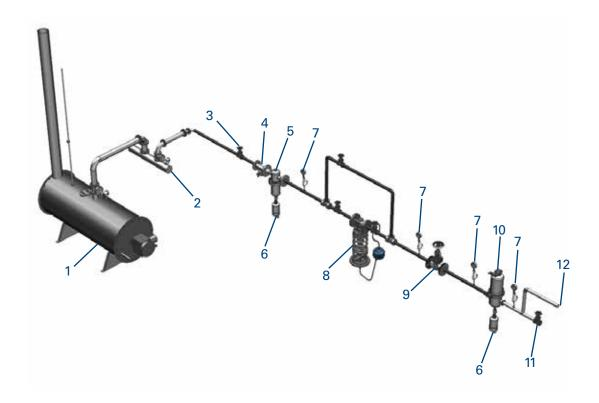
The differential pressure in a new steam filter installation should be within a range of 1.45 psi to 4.35 psi. Higher temperatures (> 302°F) require special higher temperature O-Rings.

Filter Media	316L Sintered SS		
Retention Rate (µm)	1, 5, 25 absolute		
End Caps	304 SS		
Element O-Ring	EPDM (Alternate materials available upon request.)		
Element Size	03/10, 04/10, 04/20, 05/20, 05/25, 05/30, 07/25, 07/30, 10/30, 15/30, 20/30, 30/30, 30/50		
Connections	UF, Code 7		
Recommended Housings	P-EG, PG-EG		
Conformity	FDA 🥂		
Temperature Range	Up to 356°F (EPDM 0-Rings) Up to 400°F (Fluoraz 0-Rings)		
Maximum Differential Pressure	72 psid, regardless of the system pressure or temperature		
Application Examples	Filter for gases and steam		
Industries	Food Pharmaceutical Dairies Chemical		

### **Choice of Steam Filters**

Culinary	y Steam	Plant Steam		
should retain part	llinary steam > 95% of 2 µm icles dard 609)	Plant steam not for direct food contact, but for indi- rect heating		
Particle	s ≤ 1 μm	Particles ≥ 5 μm		
Sintered P-GS 5 µm	Pleated P-GSL N 1-5 µm	Sintered P-GS 5-25 µm	Pleated P-GSL N 5-250 μm	

# **RECOMMENDED CULINARY STEAM SYSTEM**



No.	Description
1	Boiler
2	Steam Header
3	Stop Valve
4	Strainer
5	Entrainment Separator (P-EG housing with 25 µm P-GSLN element)
6	Condensate Trap
7	Pressure Gauge
8	Pressure Reducing Valve
9	Steam Throttling Valve
10	Culinary Steam Filter (PG-EG housing with 5 µm P-GS element)
11	Sampling Valve
12	Sanitary Check Valve and Tubing to Process

# **HIGH QUALITY SANITARY DESIGN**



### LIQUID FILTER HOUSINGS

### Sanitary Stainless Steel Housings for Liquids

PF-EG stainless steel housings have been developed for the filtration of liquids. In combination with various Donaldson code 7 filter cartridges, all liquid filter housings can be used within different application areas. The standard series PF-EG consists of six different housing sizes for flow rates up to 20 gpm - the series PF -EG Multiple of 17 housing

sizes for flow rates up to 215 gpm. Donaldson PF-EG Superplus filter housings (Single, clamp connection) are certified 3-A as standard.

#### Tri-Clamp® Housings – 3-A Certified - 316L SS



Model	Capacity		Connecti	ons		nsions ches)	Design Pressure	Surface Fin-	Surface Fin-	Weight w/o	Elen (Code 7 Co	
Number	(gpm)	Tri-Clamp®	Type	Vent/Drain	Height	Width (±.125)	and Temperature	ish Inner	ish Outer	Element (lbs)	Size	Ωty
PF-EG 0025	7	1"		Vent 1-1/2" Tri-Clamp®	22.2	9.8				11.5	10/30	1
PF-EG 0050	15	1"		with a	32.2	9.8		Electro-	Electro-	14.5	20/30	1
PF-EG 0075	20	1"		Pharma Valve  Drain 1/4" BSP Pharma Valve	42.2	9.8		polished to RA 32	polished to Ra 30	17.4	30/30	1
PF-EG 0080	24	1-1/2"			25.7	13.0				70.0	10/30	3
PF-EG 0150	40	1-1/2"	Tri-Clamp®		38.0	14.0	150 psig @ 356°F			78.0	20/30	3
PF-EG 0225	60	1-1/2"		Vent 1 1 /2"	48.0	14.0				85.0	30/30	3
PF-EG 0250	75	2"		Tri-Clamp®	37.0	17.0		Nitric	Nitric	131.0	20/30	5
PF-EG 0375	110	2"		Drain	47.0	14.5		passivated to Ra 32	passivated to Ra 30	144.0	30/30	5
PF-EG 0400	120	2-1/2"		1/2" Tri-Clamp®	43.0	20.0				200.0	20/30	8
PF-EG 0600	180	3"			53.0	20.0				225.0	30/30	8
PF-EG 0900	215	3"			52.4	25.5				270.0	30/30	12

#### **Materials**

Filter Housing	316L SS
Attachment Parts	304 SS
Housing Gasket	PF-EG 0012 to PF-EG 0075: EPDM PF-EG 0080 and larger: Silicone class VI (Other gasket materials available.)
Pharma Valve	PF-EG 0012 - 0075: Pharma valve drains on both inlet and outlet tubes and a pharma plug at top of housing for vent, gauge or other attachment

Donaldson also provides non-3A sanitary liquid housings that can meet your needs.

# **ECONOMICAL LIQUID FILTRATION SOLUTIONS**



### LIQUID FILTER HOUSINGS

### Stainless Steel Housings for Liquids

P-FG stainless steel housings are designed for the filtration of liquids such as process water, mineral water, beer, wine, soft drinks, juice and other liquids. The standard P-FG is built with 304 stainless steel and is also available in 316 stainless steel, as well as ASME. Housings are available for a wide variety of connection styles.

#### **FNPT Housings - 304 SS**

Model	Capacity		Conne		Dimensions (inches)		Surface Fin-	Surface Fin-	Weight w/o	Element (DOE Connection)		
Number	(gpm)	Connection	Туре	Vent/Drain	Height	Width (±.250)	Pressure and Temperature	ish Inner	ish Outer	Element (lbs)	Size	Ωty
P-FG 0050	50	2" FNPT		Vent	33.1	9.9				33	20/30	4
P-FG 0100	100	2" FNPT	ENDT	1/4" FNPT	43.1	9.9				41	30/30	5
PF-G 0150	150	3" FNPT	FNPT	Drain	42.9	12.3				65	30/30	7
P-FG 0250	250	3" FNPT		1/2" NPT	49.6	14.3				92	30/30	12
PF-EG 0450	450	4" ANSI Flange	ANSI/ASME	Vent 1/2" FNPT Drain 1/2" NPT	49.2	21.0	150 psig @ 300°F	Mill finish stainless steel	Bead blast	146	30/30	22
PF-G 0700	700	6" ANSI Flange	flange, Class 150	Vent 1/2" FNPT	68.9	25.8				336	30/30	36
P-FG 1000	1000	8" ANSI Flange		Drain 3/4" NPT	70.0	30.0				581	30/30	52

Filter Housing	304 SS (316 SS available upon request)
Housing Gasket	EPDM (FDA grade) standard
Pressure Gauge	304 SS, glycerin filled

# **VERSATILE HOUSING DESIGNED FORTIGHT SPACES**



### LIQUID FILTER HOUSINGS

### Stainless Steel Housings for Water and Corrosive Liquids

P-PT stainless steel housings are designed for industrial applications that require 316L SS construction. The single nut closure provides a positive radial seal and easy element replacement. All housings are built to accept Code 7 and 2 filter elements; housings are also available in DOE, Code 3 and Code 8 filter elements.

### **NPT Housings – 316L SS**

				С	ode 2, 7, 3, 8	Housings				DOE Hou	sings		Design	Weight	Elen	nent
Model Number	Capacity (gpm)	Con- nection (FNPT)		nsions hes)	Surface	Connection	Drain	Dimer (inc	nsions hes)		Connection	Drain	Pressure and Tempera-	w/o Element	Size	Ωtv
		(IIVI I)	Height	Width	Finish	Types	Diam	Height	Width	Finish	Types	Diam	ture	(lbs)	0126	City
P-PT 0007	7	3/4"	17.4	3.5	Filter head:	3/4" and 1"		13.6	3.5					7	10/30	1
P-PT 0007	7	1"	17.4	3.5	bead blast, cast stain-	FNPT		13.6	3.5	Filter head: bead blast,				7	10/30	1
P-PT 0014	14	3/4"	27.4	3.5	less steel	1" Flange	1/4 141 1	23.6	3.5	cast stain- less steel	FNPT	1/8" NPT	300 psi	9	20/30	1
P-PT 0014	14	1"	27.4	3.5	Filter bowl:	1" Tri-Clamp®	drain w/plug	23.6	3.5	Filter bowl:	1" Flange	drain w/plug	@ 200°F	9	20/30	1
P-PT 0021	21	3/4"	37.4	3.5	industrial electropol-			33.6	3.5	polished	1" Tri-Clamp®			12	30/30	1
P-PT 0021	21	1"	37.4	3.5	ished	Welded End		33.6	3.5		iii olallip			12	30/30	1

#### Flange Housings - 316L SS

Model Capacity Number (gpm)		, nection	Con-	Code 2, 7, 3, 8 Housings							DOE Hou	sings		Design	Weight		nent
			om) nection (Flange)	nection	Dimension: (inches)		Surface	Connection	Drain	Dimen (incl		Surface	Connection	Drain	Pressure and Tempera-	w/o Element	Size
		Height		Width	Finish	Types	Dialli	Height	Width	Finish	Types	Dialli	ture	(lbs)	SIZE	uty	
P-PT 0007	7	1"	17.4	7.8				13.6	7.9					8	10/30	1	
P-PT 0014	14	1"	27.4	7.8	Same as NPT	Same as NPT	Same as NPT	23.6	73 h / 9	Same as NPT	Same as NPT	Same as NPT	150 psi @ 200°F	10	20/30	1	
P-PT 0021	21	1"	37.4	7.8				33.6	7.9					13	30/30	1	

### Tri-Clamp® Housings – 316L SS

				Co	ode 2, 7, 3, 8	Housings				DOE Hou	ısings		Design	Weight	Elen	nent	
Model Capacity Number (gpm)		pacity nection	Con- nection (Flange)		nsions hes)	Surface	Connection	Drain	Dimer (incl		Surface	Connection	Drain	Pressure and Tempera-	w/o Element	Size	Qtv
			Height	Width	Finish	Types	Dialli	Height	Width	Finish	Types	Diam	ture	(lbs)	SIZE	uty	
P-PT 0007	7	1"	17.4	5.7				13.6	5.7					8	10/30	1	
P-PT 0014	14	1"	27.4	5.7	Same as NPT	Same as NPT	Same as NPT	23.6	5.7	Same as NPT	Same as NPT	Same as NPT	150 psi @ 200°F	10	20/30	1	
P-PT 0021	21	1"	37.4	5.7		141		33.6	5.7				C 200 1	13	30/30	1	

Filter Head	316L SS
Sealing Nut	Nickle plated brass
Filter Bowl	316L SS
Housing Gasket	EPDM (also available in Viton®1, Buna and silicone)

# **INNOVATIVE ALTERNATIVE TO METAL HOUSINGS**



### LIQUID FILTER HOUSINGS

### Polypropylene Housings for Liquids

P-KG polypropylene housing is an economical alternative to low flow, stainless steel filter housings. The P-KG distinguishes itself by using 100% virgin polypropylene without color, adders, fillers, reinforcements or lubricants. In critical applications, these all natural housings ensure pure, cost-effective filtration of water, acids, alcohols, and chemicals without leaching or bacterial build up.

### Polypropylene Thread Connection (Viton® gasket)

Model	Capacity (gpm)	Capacity	Connection	Dimension	ns (inches)	Design	Weight		nent nnection)
Number		(FNPT)	Height	Width	Pressure and Temperature	(lbs)	Size	Qty	
P-KG 0072	10	3/4"	12	4.7	125 psi	1.54	10/3	1	
P-KG 0144	20	3/4"	22	5.4	@ 125°F	2.64	20/3	1	

Filter Housing	Virgin polypropylene
Housing Gasket	Viton® (EPDM is available as an option)
Housing Thread	Polypropylene

# **EFFICIENT CLEANING**

### **END CAP CONFIGURATIONS**



#### **UF CONNECTION**

- 2 x 226 O-Rings
- 2"plug connection
- Flat end cap
- Integrated reinforcement ring

### DOE

- Double open end
- EPDM gasket





### CODE 2

- 2 x 226 O-Rings
- 2 bayonet locking tabs
- Flat end cap
- Integrated reinforcement ring

#### CODE 7

- 2 x 226 O-Rings
- 2 bayonet locking tabs
- Locating fin
- Integrated reinforcement ring







### CODE 3

- 2 x 222 O-Rings
- Plug connection
- Flat end cap
- Integrated reinforcement ring

### CODE 8

- 2 x 222 O-Rings
- Plug connection
- Locating fin
- Integrated reinforcement ring







### **PLAIN END**

- Double open end
- No gasket

#### CODE 9

- 2 x 222 O-Rings
- 3 bayonet locking tabs
- Locating fin
- Integrated reinforcement ring





# **BEST QUALITY FORYOUR PROCESS**

### **LIQUID FILTER ELEMENTS**

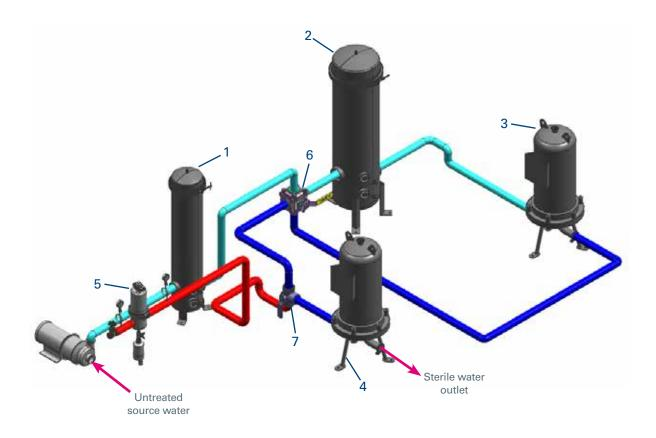
Category	Sterile Membrane Filters	Absolute Membrane Filters	Absolute Depth Filters	
Filter element	PES WN	PES BN	PP 100 N	PP 100 CN
Filter Media	Pleated polyethersulfone membrane	Pleated polyethersulfone membrane	Pleated polypropylene	Pleated polypropylene
Retention rates [µm]	0.2 sterile; 0.45, 0.6 LRV > 7/cm² absolute	0.45 absolute	0.6, 0.8, 1, 2.4, 5, 10 absolute	1 absolute, Crypto retentive acc. to NSF/ANSI 53 §7
Support Liner	Polypropylene	Polypropylene	Polypropylene	Polypropylene
End Caps	Polypropylene	Polypropylene	Polypropylene	Polypropylene
O-Rings (others on request)	EPDM	EPDM	EPDM	EPDM
Element Sizes	10", 20", 30", 40"	10", 20", 30", 40"	10", 20", 30", 40"	10", 20", 30", 40"
Connections	Code 2, 3, 7, 8, 9, UF, DOE	Code 2, 3, 7, 8, 9, UF, DOE	Code 2, 3, 7, 8, 9, UF, DOE	Code 2, 3, 7, 8, 9, UF, DOE
Recommended Housings	PF-EG, P-FG, PG-IL	PF-EG, P-FG, PG-IL	PF-EG, P-FG, PG-IL	PF-EG, P-FG, PG-IL
Conformity	FDA 🏋	FDA 🏋	FDA 🏋	FDA 🏋
Operating Temperature	Up to198°F	Up to198°F	Up to198°F	Up to198°F
Maximum Differential Pressure	100°F @ 80 psi 150°F @ 60 psi 180°F @ 30 psi	100°F @ 80 psi 150°F @ 60 psi 180°F @ 30 psi	100°F @ 80 psi 150°F @ 60 psi 180°F @ 30 psi	100°F @ 80 psi 150°F @ 60 psi 180°F @ 30 psi
Application Examples	Sterile filter for water and soft drinks	Final filter for beer and wine	Fine filter for liquids	Fine filter for liquids
Industries	Food	Breweries	Breweries	Breweries
	Beverages	Wineries	Wineries	Wineries
	Water & Soft Drinks	Water & Soft Drinks	Environment	Environment
	Chemical	Chemical	Water & Soft Drinks	Water & Soft Drinks
	Dairies		Chemical	Dairies
	Medical			

# **HYGIENE ATTHE HIGHEST LEVEL**

### **LIQUID FILTER ELEMENTS**

Category	Absolute Depth Filters		Nominal Depth Filters		
Filter element	PP N	PP-FC 100	PP-TF N	P-GSL N	PP-FC
Filter Media	Pleated polypropylene	Polypropylene	Pleated polypropylene	Stainless steel fiber or stainless steel mesh 1.4301 (304)	Polypropylene
Retention Rates [µm]	0.45, 1, 3, 5, 10, 30 nominal	0.5, 1, 3, 5, 10, 20, 30, 50, 75	1, 3, 5, 10, 15, 25, 50 nominal	1 nominal; 5, 25, 50, 100, 250 absolute*	1, 3, 5, 10, 20, 50, 75 nominal
Support Liner	Polypropylene		Polypropylene	304 SS	
End Caps	Polypropylene		Polypropylene	304 SS	Polypropylene
O-Rings (others on request)	EPDM	EPDM	EPDM	EPDM	EPDM
Element Sizes	10", 20", 30", 40"	10", 20", 30", 40"	10", 20", 30", 40"	10", 20", 30"	10", 20", 30", 40"
Connections	Code 2, 3, 7, 8, 9, UF, DOE	Code 7, DOE, Plain End, Spring End	DOE	Code 7, UF	Code 7, DOE, Plain End, Spring End
Recommended Housings	PF-EG, P-KG, P-PT, PG-IL, P-FG	PF-EG, P-KG, P-FG	P-KG, P-FG, P-PT	PF-EG	P-KG, P-FG
Conformity	FDA 🏋	FDA 🏋	FDA 🏋	FDA 🏋	FDA 🏋
Operating Temperature	Up to198°F	Up to 140°F	Up to198°F	Up to 392°F	Up to 140°F
Maximum Differential Pressure	100°F @ 80 psi 150°F @ 60 psi 180°F @ 30 psi	140°F @ 35 psi	100°F @ 80 psi 150°F @ 60 psi 180°F @ 30 psi	145 psid, independent of the system pressure or temperature	140°F @ 35 psi
Application Examples	Prefilter for liquids	Fine filter for liquids	Prefilter for liquids	Prefilter for liquids	Coarse and prefilter for liquids
Industries	Food	Food	Food	Food	Food
	Beverages	Beverages	Beverages	Beverages	Beverages
	Environment	Industrial Machinery	Environment	Paints & Coatings	Industrial Machinery
	Pharmaceutical	Environment	Chemical	Environment	Environment
	Chemical	Chemical		Pharmaceutical	Chemical
				Chemical	
	* Retention rates in water				

# **RECOMMENDED STERILE LIQUID SYSTEM**



No.	Description	Purpose
1	P-FG Housing and PP-TF Element	Coarse water pre-filter removes sediment, rust and sand
2	P-FG Housing and Carbon Block Element	Pre-filter removes unwanted source water treatment chemicals such as chlorines
3	PF-EG Housing and PP100 Element	Membrane pre-filter protects more expensive membrane from fouling
4	PF-EG Housing and PES-WN Element	Final sterilizing membrane filter removes micro-organisms from process stream
5	P-EG Housing and P-GS Element	Steam sterilization of sterile liquid membrane filters PES-WN
6	Four-way Sanitary Valve	Allows for isolation of carbon filter and membrane pre-filter for servicing without interruption of process flow
7	Three-way Sanitary Valve	Allows steam to be introduced to final sterile filter assembly for sterilization



## SUPERIOR FILTRATION. MAXIMUM PROTECTION.

# Extensive Product Portfolio

- Process air, steam and liquid filtration products
- Performance engineered to sanitary guidelines
- Wide range of filtration media for any application
- Housings, elements, and parts in-stock, ready to ship

# **Advanced Technology**

- Optimized filtration performance and efficiency
- Extensive research and development capabilities
- Advanced design and testing capabilities
- Over 1,000 engineers and scientists worldwide

# **Unrivaled Support** and Expertise

- Expert technical specialists available as resource
- Comprehensive pre- and post-sale support
- Extensive filter analysis and trouble-shooting
- 100 years of successful global manufacturing



Registered

anagemen

Standard No. 10-04\*



Memher of



Member of



of Member of



### Important Notice

Many factors beyond the control of Donaldson can affect the use and performance of Donaldson products in a particular application, including the conditions under which the product is used. Since these factors are uniquely within the user's knowledge and control, it is essential the user evaluate the products to determine whether the product is fit for the particular purpose and suitable for the user's application. All products, product specifications, availability and data are subject to change without notice, and may vary by region or country.



Donaldson Company, Inc. Process Filtration PO Box 1299 Minneapolis, MN 55440-1299 U.S.A.

Tel 800-543-3634 (USA) Tel 800-343-3639 (within Mexico) Fax 952-885-4791

processfilters@donaldson.com donaldsonprocessfilters.com

#### F117029 (01/18) ENG Steam, Sterile Air and Liquid Filtration

© 2017 Donaldson Co., Inc. All Rights Reserved.

Donaldson and the color blue are marks of Donaldson Company, Inc. All other marks belong to their respective owners. {Contains Donaldson proprietary technology.}